

Create Behavior/Antecedent/Intervention Category and Add Behavior/Antecedent/Intervention(s)

Users with the **Behavior** *administrative role* will be able to create and edit the Behavior/Antecedent/Intervention Categories.

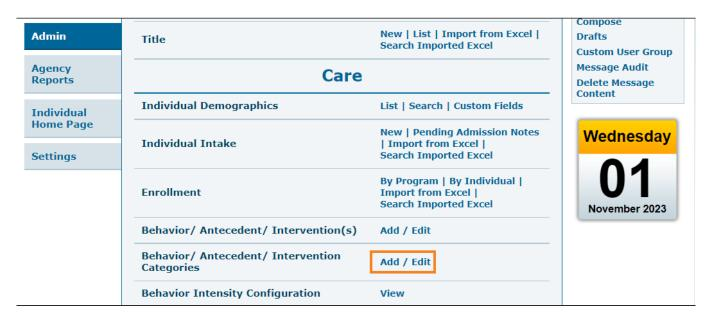
Users need to follow two steps to add the **Behavior/Antecedent/Intervention(s)** in the Behavior Plan.

Step 1: Create Behavior/Antecedent/Intervention(s) Category

Step 2: Add Behavior/Antecedent/Intervention(s) under the Categories

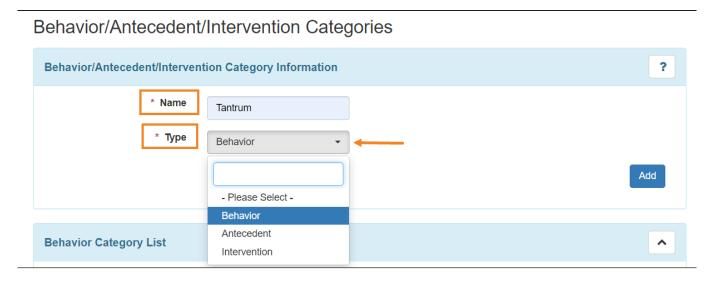
Step 1: Create Behavior/Antecedent/Intervention Category

1. Click on the **Add/ Edit** option beside **Behavior/Antecedent/Intervention Categories** under the **Care** section from the **Admin** tab.





2. On the **Behavior/Antecedent/Intervention Categories** page, users need to write the **Name** and select the **Type of the Behavior/Antecedent/Intervention(s)** from the dropdown options.



• Click on the **Add** button to add a Behavior Category after entering the name of the category.



After clicking on the Add button the behavior category will be added to the **Behavior** Category List. Similarly, users can create other behavior categories based on their
needs.

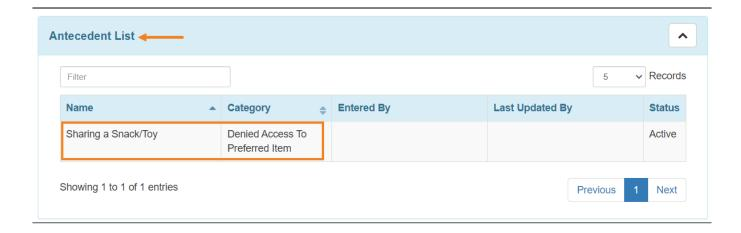




• Users need to follow the above steps to add the **Antecedent** and **Intervention(s)** categories in the **Antecedent Category List** and **Intervention Category List**.

Antecedent Category List

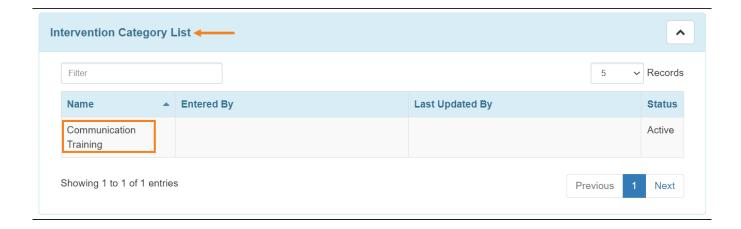






Intervention Category List





3. Click on the **Save** button to save the list of **Behavior/Antecedent/Intervention Categories.**



• Users will get a **Successfully saved Behavior/Antecedent/Intervention Categories** notification after saving the form.

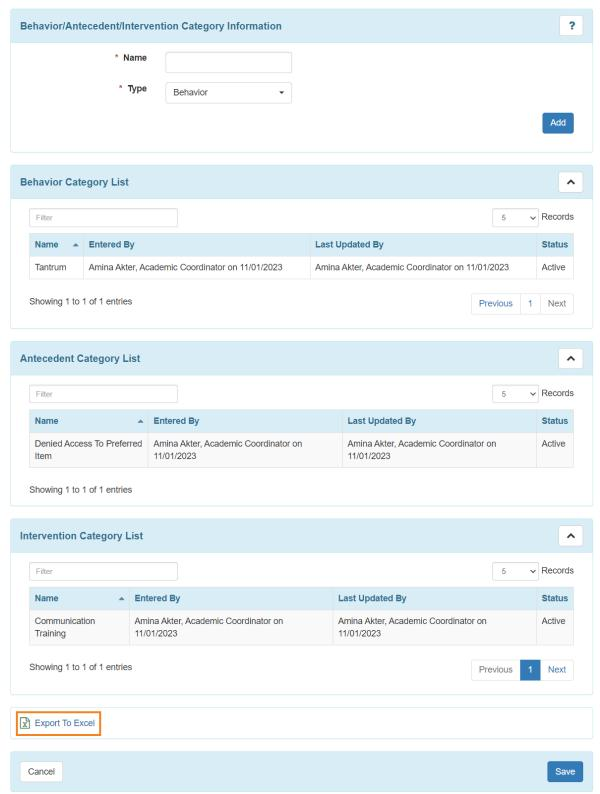


Back to Form		
Click on back to Form to see the entered list.		
	Form to see the entered list.	
- Chek on back to i	Successfully saved Behavior/Antecedent/Intervention Categories	

Successfully saved Behavior/Antecedent/Intervention Categories



Behavior/Antecedent/Intervention Categories



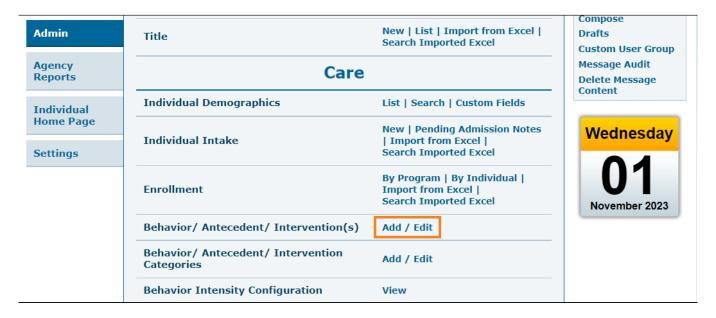


 Users can click on Export To Excel to extract the excel file of the Behavior/Antecedent/Intervention Categories.

Step 2: Add Behavior/Antecedent/Intervention(s) under the Categories

Users with the **Behavior** *administrative role* will be able to to create and edit the Behavior/Antecedent/Intervention(s).

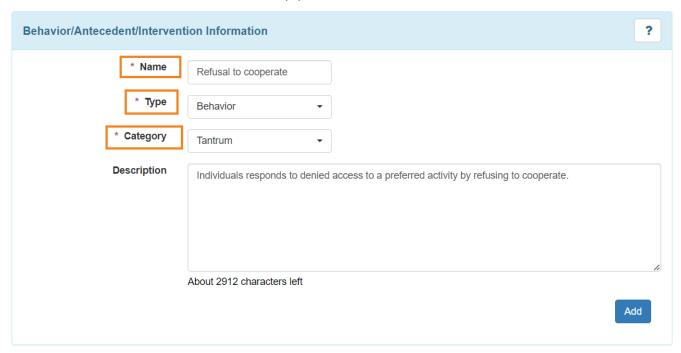
1. Click on the **Add/ Edit** option beside **Behavior/Antecedent/Intervention(s)** under the **Care** section from the **Admin** tab.



2. On the **Behavior/Antecedent/Intervention(s)** page, users need to enter the **Name**, **Type** and **Category** of the particular **Behavior** type.



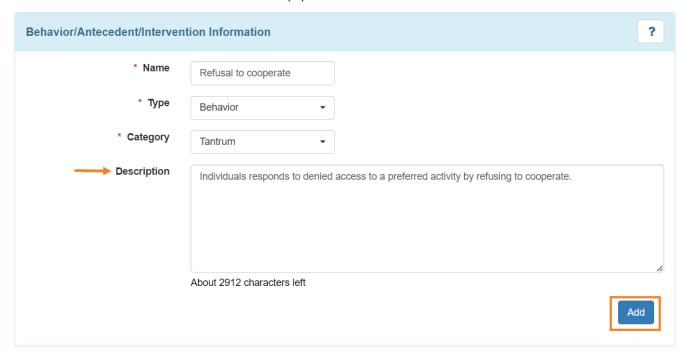
Behavior/Antecedent/Intervention(s)



• Users can write a **Description** of the Behavior. After filling up the information click on the **Add** button.



Behavior/Antecedent/Intervention(s)



 After clicking on the Add button users will be able to see the information in the Behavior List.



3. Users need to follow the above step to add the **Antecedent** and **Intervention(s)** in the



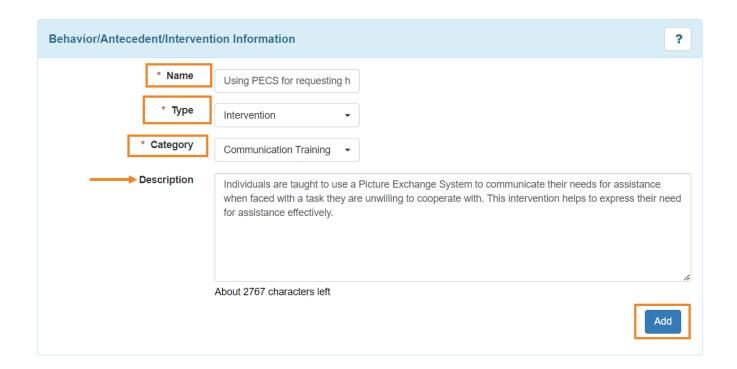
Antecedent List and Intervention(s) List.

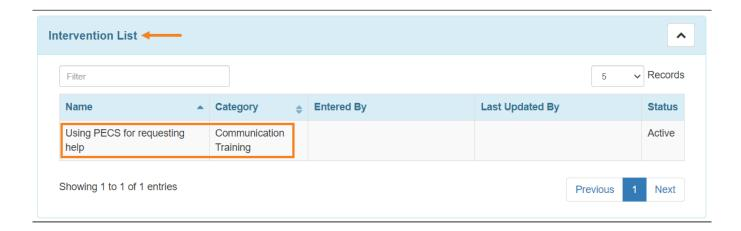
Antecedent List

Behavior/Antecedent/Intervent	tion Information ?
* Name	Sharing a Snack/Toy
* Туре	Antecedent
* Category	Denied Access To Preferre ▼
	If individuals are asked to share a favorite snack or toy with others, sometimes it may trigger the tantrum.
	About 2892 characters left
	Add









4. Click on the **Save** button to save the list of behaviors, antecedents and intervention(s).





Users will get a Successfully saved Behavior/Antecedent/Intervention(s
)notification after saving the form.

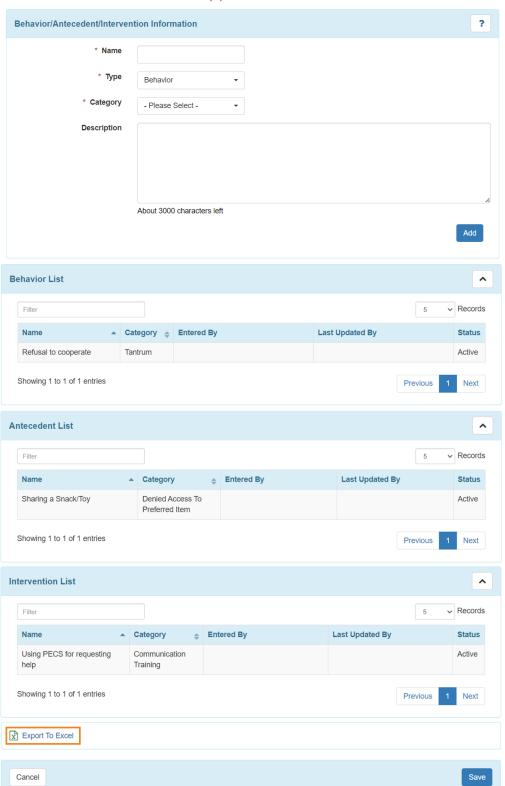
Successfully saved Behavior/Antecedent/Intervention(s)		
	s	Successfully saved Behavior/Antecedent/Intervention(s)

• Click on back to **Form** to see the entered list.

	Successfully saved Behavior/Antecedent/Intervention(s)
Back to Form	



Behavior/Antecedent/Intervention(s)





 Users can click on Export To Excel for the excel file of the Behavior/Antecedent/Intervention(s).